PRODUCT ID: 13147

Outdoor Blank-out LED Direct-view Sign

MODEL TCL2222RG-175TS/120-277VAC



DIMENSIONS 22" H x 22" W x 2.5" D (est. 16.208 lbs)

CLASS CLASS: TCL Series Control Method: Switch (not included) or external relay.

CONSTRUCTION

Back Construction: 0.050" Lift-n-Shift Back Cabinet: 1-piece, corrosion resistant, extruded aluminum frame, 2.5" deep. Face Material: 1/8" impact resistant, smoke-tinted polycarbonate (5109) Faces: Single Faced Sign Finish: Duranodic Bronze Mounting Channel: None

ELECTRICAL

Flashing: Not Included Input Voltage: 120-277 VAC Photodimming: None UL/cUL Listed: Listed for wet locations

MESSAGE

Illumination: Super bright direct view LEDs. Message blanks out when off. Sign Messages: See message table below

MESSAGE	LED/COLOR	HEIGHT	AMPS
	Red Wide Angle LED Green Wide Angle LED		0.079-0.034 0.117-0.051

NOTE: Above messages are independently controlled.

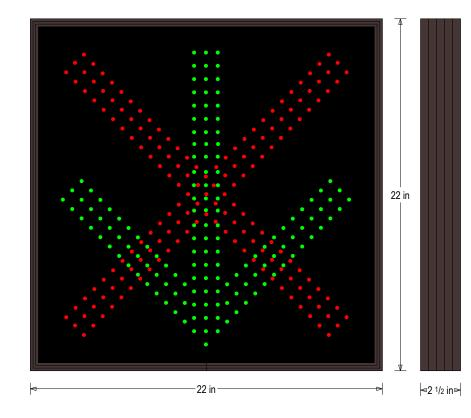
Signal-Tech 4985 Pittsburgh Ave. Erie, PA 16509 Phone: (877) 547-9900 Fax: (814) 835-2300 Email: sales@signal-tech.com Website: www.signal-tech.com




Copyright (C) 2024 Signal-Tech

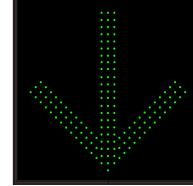
Product View

NOTE: Sign image may not exactly represent the finished product. For illustration purposes only.



Sample Display Options





Frame Detail



06252020 | DP